The relevance of ocean surface current in the ECMWF analysis and forecast system

Hans Hersbach Jean-Raymond Bidlot

European Centre for Medium Range Weather Forecasts, Reading, U.K.

hans.hersbach@ecmwf.int

Thanks to: Anton Beljaars, Peter Janssen, Magdalena Balmaseda, Tim Stockdale, Frederic Vitart, Saleh Abdallah, Mats Hamrud





Introduction:

ECMWF has a coupled ocean-atmosphere system for seasonal and monthly forecasting.

 For monthly it is only coupled from day 10 onwards (at lower resolution) So far the coupling does not include ocean currents.

At first sight, the importance of ocean currents seems minor? •~0.15 m/s, compared to ~ 7.8 m/s for surface wind •Although, in tropical areas, the ratio can be 1 m/s vs 5 m/s •Ocean waves: there may be an effect on swell propagation

This presentation will discuss some first assessment of the effect of ocean currents on the ECMWF atmosphere and ocean-wave component.
How to provide them as boundary condition

- Available ocean current products
- Effect on ocean waves using a simple approach
- Inclusion in the forecast and assimilation system





How to provide ocean current as atmospheric boundary condition

In the constant stress layer (Monin-Obukhov), enforce the correct boundary condition:

$$\frac{\partial \vec{\mathbf{u}}_{abs}}{\partial z} = \frac{\vec{\mathbf{u}}_{*}}{\kappa(z+z_{0})} \varphi_{D}\left(\frac{z+z_{0}}{L}\right), \qquad \vec{\mathbf{u}}_{abs}(z=0) = \vec{\mathbf{u}}_{oc}.$$
 (1)

Define $\vec{\mathbf{u}}_{rel}$ as (1), but with boundary condition: $\vec{\mathbf{u}}_{rel}(0) = 0$. Then:

$$ec{\mathbf{u}}_{\mathrm{abs}}(z) = ec{\mathbf{u}}_{\mathrm{rel}}(z) + ec{\mathbf{u}}_{\mathrm{oc}}.$$
 (2)

- (2) is valid for all values of z in the constant stress layer, including z = 10m.
- $\vec{\mathbf{u}}_{rel}(z)$ is related to the surface stress $\tau = \rho_a u_*^2$, e.g., for the neutral case $(\varphi_D = 1)$:

$$ec{\mathbf{u}}_{ ext{rel}} = rac{ec{\mathbf{u}}_{st}}{\kappa} \ln\left(rac{z+z_0}{z_0}
ight)$$

 $z_0 = lpha_{
m M} rac{
u}{u_*} + lpha_{
m ch} rac{u_*^2}{g} \sim 0.01 ext{ to 1 mm is the roughness length.}$

 $\bullet\,$ It is the stress, so \vec{u}_{rel} that should be used to force the ocean-wave model

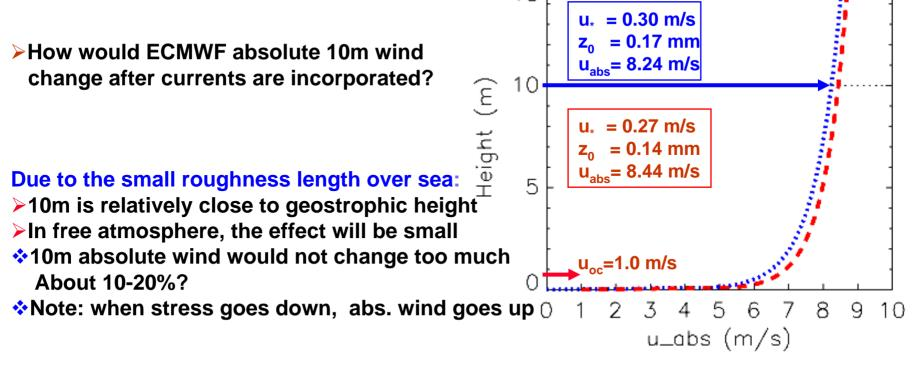


The effect of ocean current on 10m wind

ECMWF 10m wind (in absolute frame) is a popular product

Since ocean currents are not incorporated in the operational ECMWF model usually, 10m relative winds are constructed as:

 $\vec{\mathbf{u}}_{\mathrm{rel}}(10) = \vec{\mathbf{u}}_{\mathrm{ECMWF}}(10) - \vec{\mathbf{u}}_{\mathrm{oc}}.$



15

Some available ocean current products

TOPAZ 3 system from NERSC :

Modified HYCOM ocean model.

✓ Horizontal resolution between 8-12 km, Atlantic

✓ Data assimilation: Ensemble Kalman Filter (100 members).

Sea level, sea surface temperature, sea ice concentration and sea ice drift.

Atmospheric forcing is from ECMWF.

MERCATOR surface currents from the global **PSY3V1** system:

NEMO ocean model (ORCA025)

✓ Horizontal resolution: 1/4° but global data only available on 1/2°.

✓ Data assimilation system: OI, since April 2008: Kalman - Seek Atmospheric forcing is from ECMWF.

ECMWF system 3:

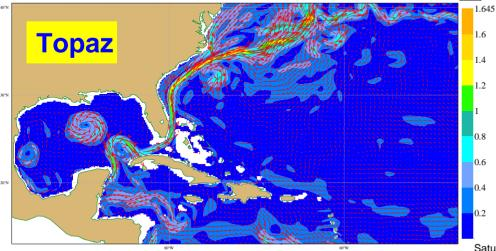
✓Hope ocean model

✓ Variable horizontal resolution: 1.0°x1.0° in mid latitude, enhanced in tropics

Patarassimilation system: based on OI, temperature, salinity, altimetry


Topaz versus Mercator ocean current

Saturday 3 November 2007 00UTC Analysis t+ VT: 00UTC Surface: U velocity/V velocity Saturday 3 November 2007 00UTC Analysis t+ VT: 00UTC Surface: **U velocity TOPAZ3 SURFACE CURRENTS from daily ensemble mean analysis



Both products show realistic features, there are some differences, though

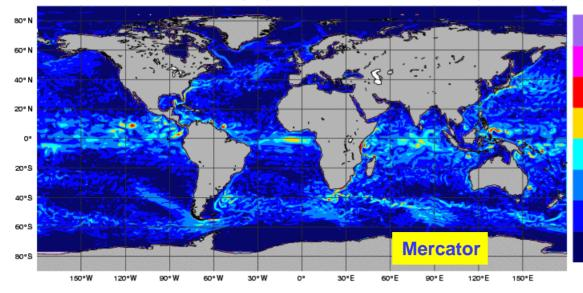
Saturday 3 November 2007 00UTC Analysis t+ VT: 00UTC Surface: V velocity/U velocity Saturday 3 November 2007 00UTC Analysis t+ VT: 00UTC Surface: **U velocity MERCATOR SURFACE CURRENTS from global PSY3V1 system



ECMWF workshop on Ocean-atmosphere interactions



2008040100 Ocean-surface Current (m/s), MEAN: 0.176 MAX: 2.542 MIN: 0 (MERCATOR)



Mercator vs ECMWF (system 3)

Mercator:

0.75

0.5

0.25

0.1

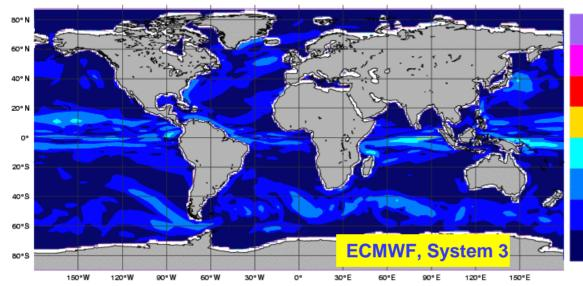
0.5

0.25

0.1

- More small-scale structure
- About 40% stronger
- ➢Realistic?





ECMWF (system 3):
 Larger response to
 instantaneous wind field



ECMWF workshop on Ocean-atmosphere interactions

Ocean-wave experiment, using simple approach

Uncoupled, hindcast mode

Use prescribed ECMWF analysis winds
 Global WAM model (55km horizontal resolution)
 17 March – 20 April 2008

Ingest ocean currents from Mercator > Force wave model with relative wind:

 $\vec{\mathbf{u}}_{rel}(10) = \vec{\mathbf{u}}_{ECMWF}(10) - \vec{\mathbf{u}}_{oc}.$

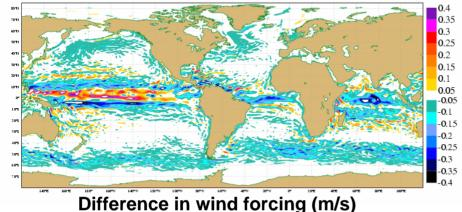
Also assess effect of ocean currents on waves themselves (energy bunching, refraction,..)



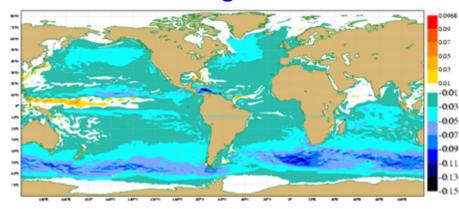
Stand alone wave model hindcasts: effect of relative winds and current refraction

 $||ec{\mathbf{u}}_{ ext{ECMWF}}(10) - ec{\mathbf{u}}_{ ext{oc}}|| - ||ec{\mathbf{u}}_{ ext{ECMWF}}(10)||$

Mean hindcast parameter 245 difference (f3af wave - f2dv wave) from 20080317 0Z to 20080420 18Z



Effect of forcing relative wind



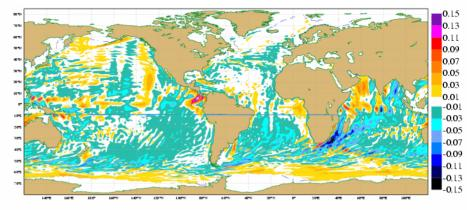
Difference in Sign. Wave height (m)

 $ec{\mathbf{u}}_{ ext{rel}}(10) = ec{\mathbf{u}}_{ ext{ECMWF}}(10) - ec{\mathbf{u}}_{ ext{oc}}.$

(for left-hand experiments only)

Currents and counter currents clearly visible
 Wave height decreased over ACC
 Swell propagates information

Effect of currents on waves



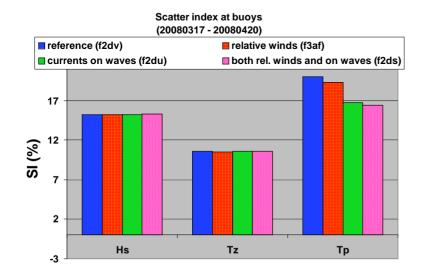
Difference in Sign. Wave height (m)

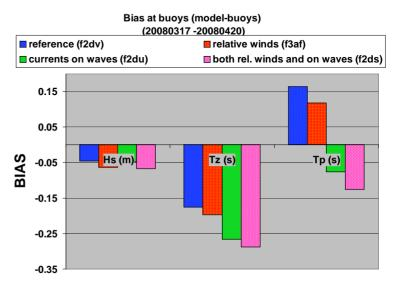
ECMWF workshop on Ocean-atmosphere interactions





Stand alone wave model hindcasts: comparison to buoy Hs, Tz, Tp





Currents on waves: > Improves peak period

Scatter index: normalized standard deviation of the difference

Data source: US (NDBC, Scripps, etc), Canada (MEDS), European buoys (UK, Irish, French, Icelandic, Spanish, Norwegian), North Sea and Norwegian platforms.



Ingestion of ocean current in the ECMWF assimilation/forecast system

Surface analysis (SSA):

Interpolate current from Topaz, Mercator, system 3,... Like SST and sea ice.

Forecast system (FC):

Read ocean current, like SST and sea ice from previous (SSA)
 Keep the current fixed during the (10-day) forecast

>Use the current to provide the proper boundary condition:

$$rac{\partial ec{\mathbf{u}}_{\mathrm{abs}}}{\partial z} = rac{ec{\mathbf{u}}_{*}}{\kappa(z+z_{0})} \ arphi_{D}\left(rac{z+z_{0}}{L}
ight), \qquad ec{\mathbf{u}}_{\mathrm{abs}}(z=0) = ec{\mathbf{u}}_{\mathrm{oc}}.$$
 (Beljaars)

>Pass on $u_{rel}=u_{abs}-u_{oc}$ to (coupled) ocean-wave model





Ingestion of ocean current in the ECMWF assimilation/forecast system

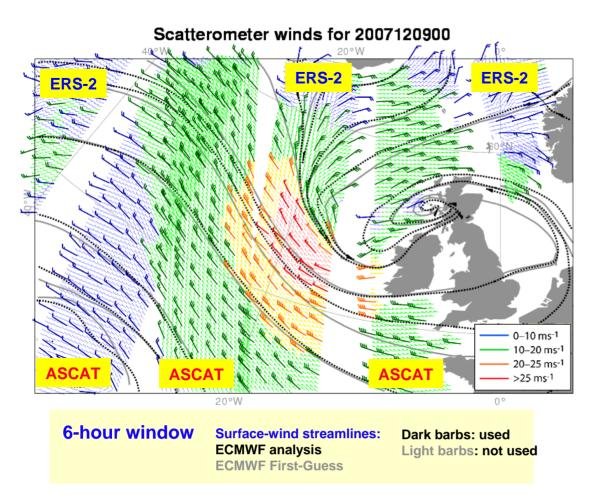
Analysis system (AN): ≻Minimize 4D-Var cost function

$$J(\mathbf{x_{t=0}^{mod}}) = J_b(\mathbf{x_{t=0}^{mod}}) \ + \ \sum_{t=0}^{12\mathrm{h}} J_o(\mathbf{x_t^{mod}}, \mathrm{obs_t})$$

The ocean current needs to be supplied to the traje x^{mod} y
 Read, like SST and sea ice from previous FC
 Adapt observation operators, where necessary scatterometer, buoy, ship, ...,



Usage of Scatterometer data at ECMWF



Operational assimilation: > Coverage almost every 6 hours > Noon/Night: ERS-2 and ASCAT > Morning/evening: QuikSCAT Observation operator: > As vector wind at 10m height > As wind in absolute frame

Scatterometer measures stress
Stress is related to relative wind (Kelly et. al. 2001)
Adapt observation operator



Adaptation of the scatterometer obs operator

Adaptation of the scatterometer cost function:

$$J_o^{\text{scatt}}(\vec{\mathbf{u}}^{\text{mod}}, \text{scatt}) = \frac{||\vec{\mathbf{u}}^{\text{mod}} - \vec{\mathbf{u}}^{\text{scatt}}||^2}{\sigma_0^2}$$

Here, $\vec{\mathbf{u}}^{\text{mod}}$ is the scatterometer observation operator. It is determined from the wind $\vec{\mathbf{u}}_L$ at lowest model level z_L (Geleyn 1988):

$$\vec{\mathbf{u}}_{\rm rel}(z_{\rm obs}) = R\vec{\mathbf{u}}_{\rm rel}(z_L),$$

where

$$R = R(z_{
m obs}/z_L, z_0, {
m stability}), \qquad R = 1, \ {
m for} \ z_{
m obs} = z_L.$$

Since now $\vec{\mathbf{u}}_L = \vec{\mathbf{u}}_{abs}(z_L)$, rather than $\vec{\mathbf{u}}_{rel}(z_L)$

scatterometer :
$$\vec{\mathbf{u}}^{\text{mod}} = \vec{\mathbf{u}}_{\text{rel}}(z_{\text{obs}}) = R (\vec{\mathbf{u}}_{\text{L}} - \vec{\mathbf{u}}_{\text{oc}})$$

buoy/ship : $\vec{\mathbf{u}}^{\text{mod}} = \vec{\mathbf{u}}_{\text{abs}}(z_{\text{obs}}) = R \vec{\mathbf{u}}_{\text{L}} + (1 - R) \vec{\mathbf{u}}_{\text{oc}}$

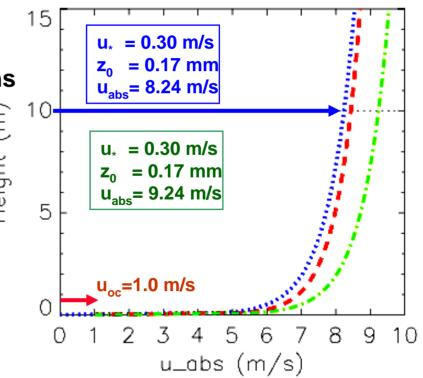


The combined effect of ocean current and assimilation of scatterometer wind

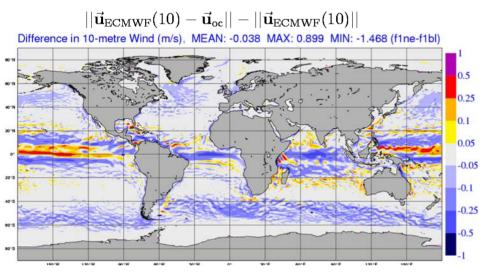
Denote the original 10m ECMWF absolute wind by: u_{ECMWF}(10)

Small adjustment for uabs(10), due to:≻'Forcing' of winds in free atmosphere> Usage of moored buoy, ship observations✓ Confirm value of uECMWF(10)

Small adjustment for u_{rel}(10), due to: →Usage of scatterometer data •Enforcing stress at surface • u_{ECMWE}(10) appears relative wind

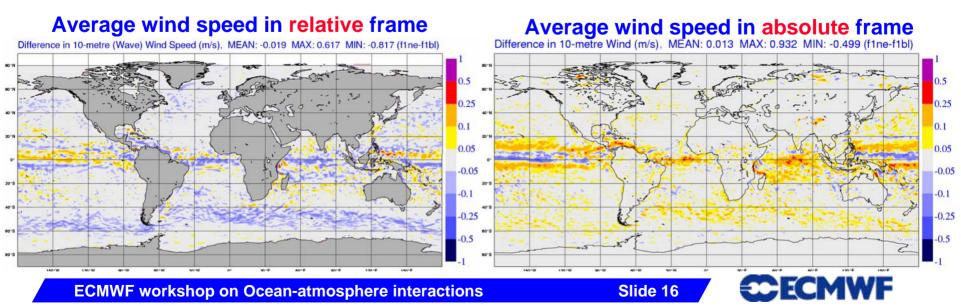


Average effect on surface winds



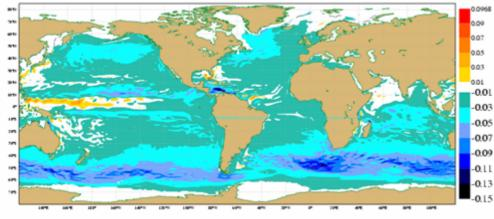
T511 (40km) assimilation impact stud ocean waves 55km

- ✓ Use Mercator currents
- ✓17 March 30 April 2008
- Effect on relative winds limited
 Absolute winds receive about 50% from ocean currents
 Forecast score neutral to slightly negative



Coupled runs: effect of relative winds on ocean waves

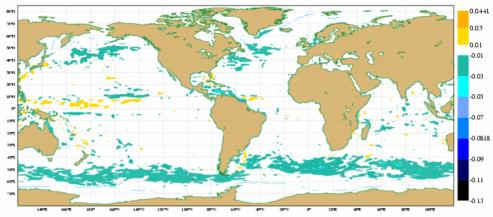
Mean hindcast wave height difference (f3af wave - f2dv wave) from 20080317 0Z to 20080420 18Z



Impact of coupled system much lower > Due to smaller difference in rel. wind

Effect of current on waves was omitte This effect should still be present

Mean wave height difference (f1ne wave - f1bl wave) from 20080317 0Z to 20080430 18Z





ECMWF workshop on Ocean-atmosphere interactions

Conclusions and final remarks:

It is now technically possible to include ocean currents in the ECMWF assimilation and forecast system •Currents could in future be ingested from a (OASIS) coupler

The 10m winds in the absolute frame are more affected than expected
In present system, scatt data try to make absolute winds relative.
The effect on ocean waves is smaller than initially expected.
The ingestion of ocean current is the proper way forward
Conclusions are preliminary, though

Emerging questions:

Should the currents be smoothed, or time-averaged?

Is it reasonable to keep the current fixed during the 10-day forecast?

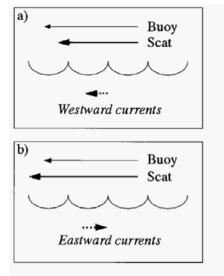
•Which details should the ocean currents contain, and which not?

•••••





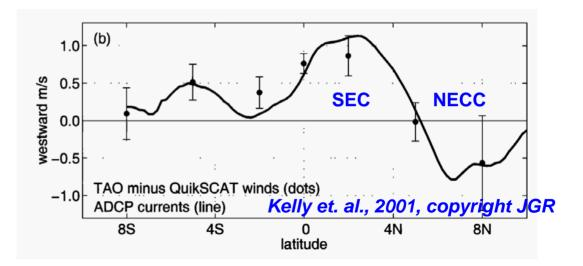
Scatterometer measures stress



1. Schematic of the buoy wind vectors, scatterom and ocean currents (a) for currents aligned with the w for currents opposing the winds.

Stress is related to relative wind,

the SCATT observation operator should act on relative wind, not absolute wind.



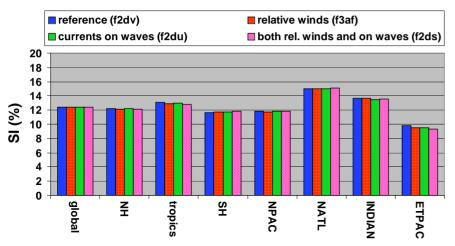
Moored buoy/ship, measure absolute wind,

Observation operator remains to act on these

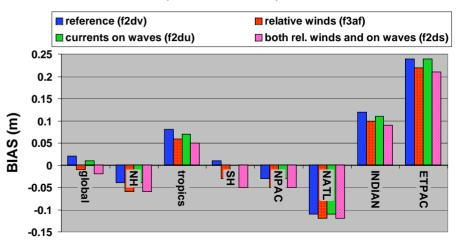


Stand alone wave model hindcasts : comparison to altimeter Hs from ENVISAT and Jason

Scatter index against ENVISAT and Jason Hs (20080317 - 20080421)



Bias against ENVISAT and Jason Hs (model-alt) (20080317 - 20080421)



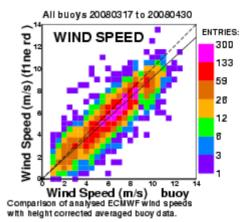


Winds coupled runs:

10m wind speed bias with respect to buoy data 20080317 - 20080430

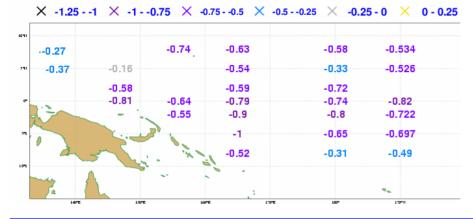
new: with currents (f1ne)

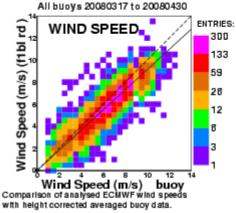





1941 1112 11141 1141 186 33 66 58 186 33 68 58 188 33 68 58 THAT ON THE TWO 18C 480 108 THE THE DISC. THA IN 1 197 ENTRIES = 7305 MODEL MEAN = 5.75 STDEV = 2.099 BUOY MEAN = 6.30 STDEV = 2.194 LSQ FIT: SLOPE = 0.863 INTR = 0.311 BMSE = 1,103 BIAS = -0.554 CORR COEF = 0.902 SI = 0.151 SYMMETRIC SLOPE = 0.917

10m wind speed bias with respect to buoy data 20080317 - 20080430 control: no current effect (f1bl)







ECMWF workshop on Ocean-atmosphere interactions

Slid<u>e 21</u>

